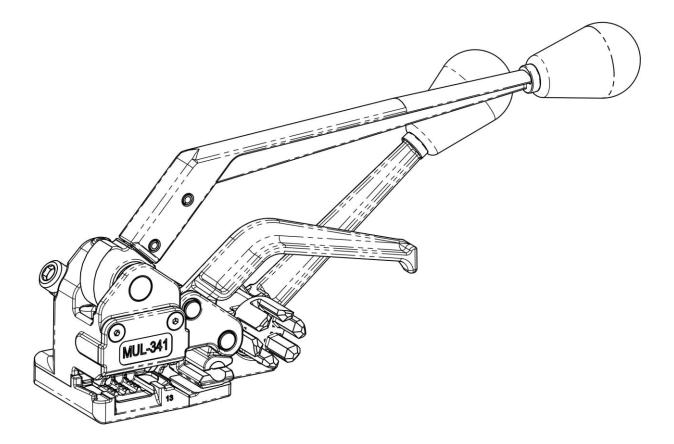
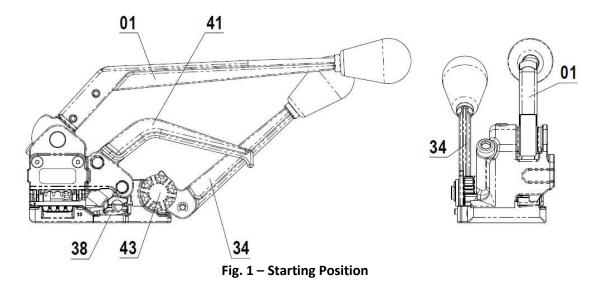
## MUL-341 Combination Tool for POLYPROPYLENE Operation Manual



Strap Type	Polypropylene (PP)
Strap Width	1/2" (13 mm)
Strap Thickness	Up to 0.031" (0.8 mm)
Joint Type	Seal ST-340
Weight	6.6 lbs (3 kg)
Footprint	L: 4.75"; W: 3"



1. Load a **Seal 102** as shown on Fig. 2. For MUL-341 use ST-340 open seals for 1/2" (12mm) strap.

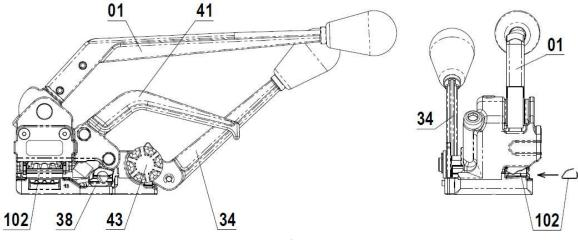
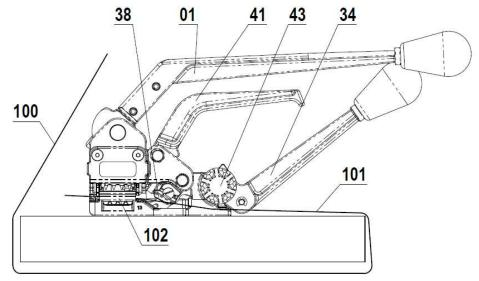


Fig. 2

2. Pull up on Handle 41 to raise Gripper Head 38. Load bottom strap 101 inside the seal 102, under Windlass 43 and under Gripper Head 38 and leave at least 1" of the strap extended out from the front of the tool as shown on Fig. 3.



3. Release **Handle 41** and load upper strap **100** inside the seal **102**, through the cutter and through **Windlass 43** as shown on Fig. 4.

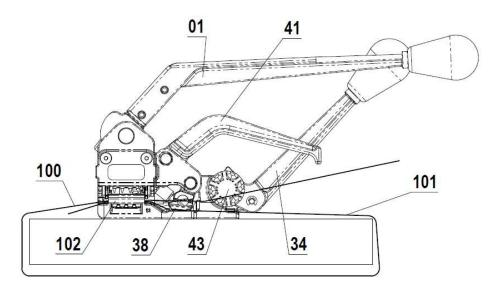


Fig. 4

4. Apply tension by ratcheting **Tension Handle 34** as shown on Fig. 5.

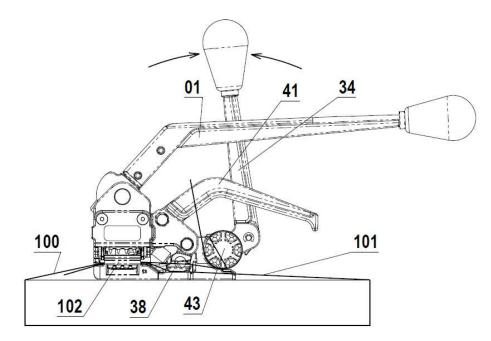


Fig. 5

5. Once satisfactory tension is achieved return **Tension Handle 34** back and push **Sealing Handle 01** forward as shown on Fig. 6 to close the seal.

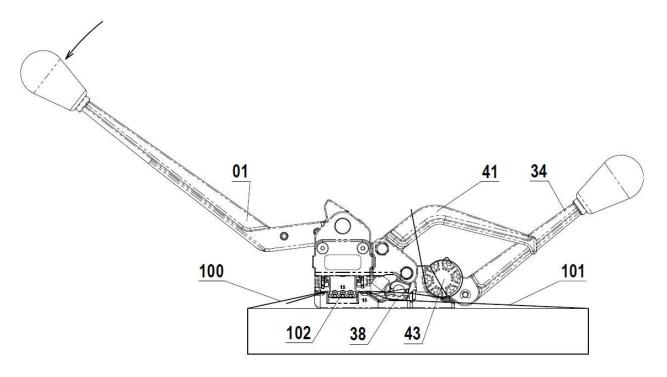


Fig. 6

6. Return **Sealing Handle 01** back and pull up **Handle 41** to cut the strap. The operation cycle is now complete.

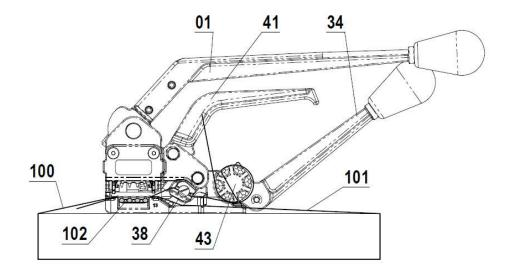


Fig. 7