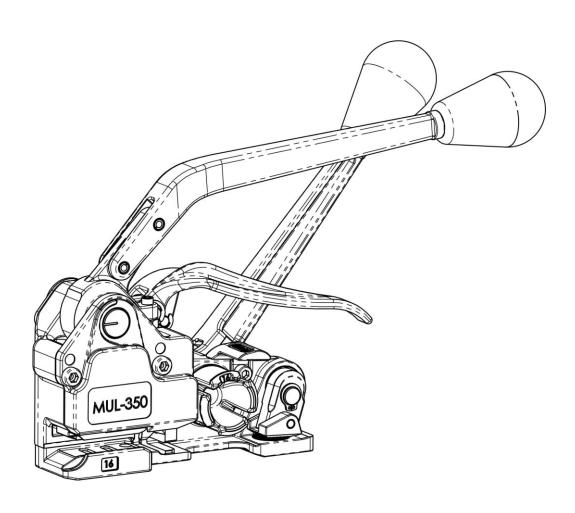
MUL-350/MUL-351 Combination Tool for POLYESTER Operation Manual



Strap Type	Polyester (PET)
Strap Width	MUL-350 5/8" (16 mm), MUL-351 1/2" (13 mm
Strap Thickness	Up to 0.040" (1 mm)
Joint Type	Seal
Weight	8.3 lbs (3.8 kg)
Footprint	L: 5.75"; W: 2.85"

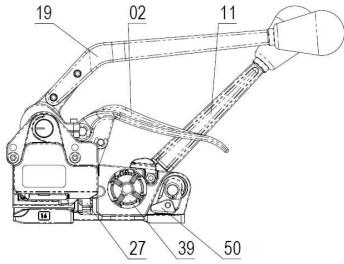
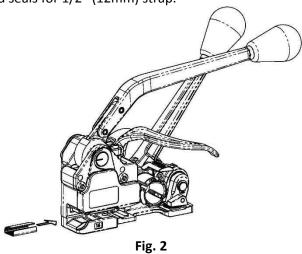
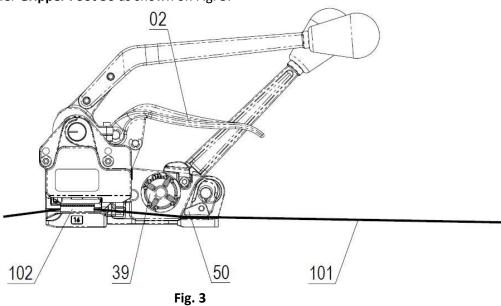


Fig. 1 – Starting position

1. Load a seal as shown on Fig. 2. For MUL-350 use open serrated seals for 5/8" (16mm) strap and for MUL-351 use open serrated seals for 1/2" (12mm) strap.



2. Pull up on Handle 02 to raise Gripper Foot 50. Load bottom strap 101 inside the seal 102, under Windlass 39 and under Gripper Foot 50 as shown on Fig. 3.



3. Release **Handle 02** and load upper strap **100** inside the seal **102**, through the cutter and through **Windlass 39** as shown on Fig. 4.

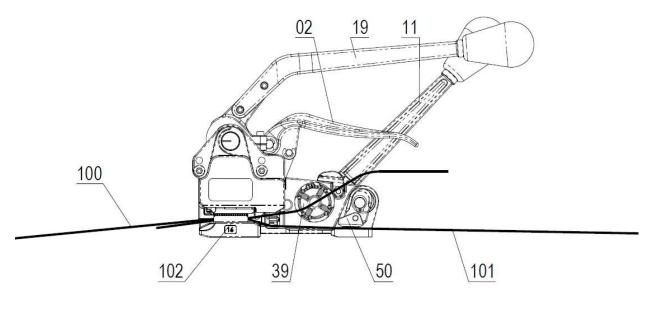


Fig. 4

4. Apply tension by ratcheting **Tension Handle 11** as shown on Fig. 5.

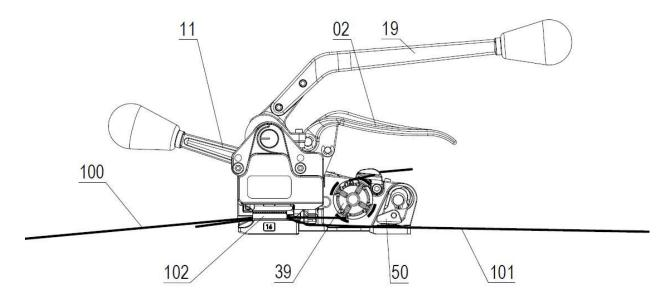


Fig. 5

5. Once satisfactory tension is achieved return **Tension Handle 11** back and push **Sealing Handle 19** forward (as shown on Fig. 6) to close the seal.

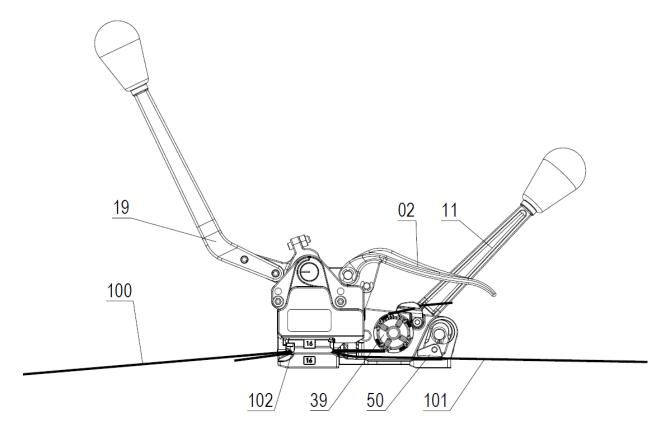


Fig. 6

6. Return **Sealing Handle 19** back and pull up **Handle 02** to cut the strap. The operation cycle is now complete.

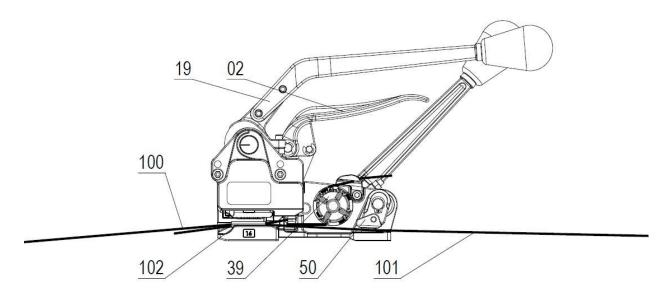


Fig. 7